

#### 5th International Conference on

#### **Qualitative and Quantitative Methods in Libraries**

4 - 7 June 2013, «La Sapienza» University, Rome Italy

# User Satisfaction Surveys in Two Italian University Libraries: Model, Results and Good Practices

by Ilaria Moroni

from Milano-Bicocca University Library

Workshop «Customer Satisfaction in Education»

## Summary

- > The User Satisfaction Survey
- A Conceptual Model
- Survey Process and Tool
- Main Survey Results
- Good Practices

## The User Satisfaction Survey

#### **Context**

In 2012 the same user satisfaction survey was carried out in two Italian university libraries: Milano-Bicocca and Siena.

Both organizations are members of the GIM (Interuniversity Group for the Monitoring of Academic Libraries) but they are very different.

Information	Milano-Bicocca	Siena
Foundation of University	1998	1240
Location	Northern Italy	Central Italy
Faculties	8	9
Institutional Users	34,634	24,042
Library Sites	3	19
Library Staff	34 [30.64 FTE]	99 [96.45 FTE]

## **Objectives**

We wanted to overall analyze the perceived quality, and find out users' behaviors and opinions.

#### Library attendance

Who attends libraries, who doesn't and why?

#### **Library services and features**

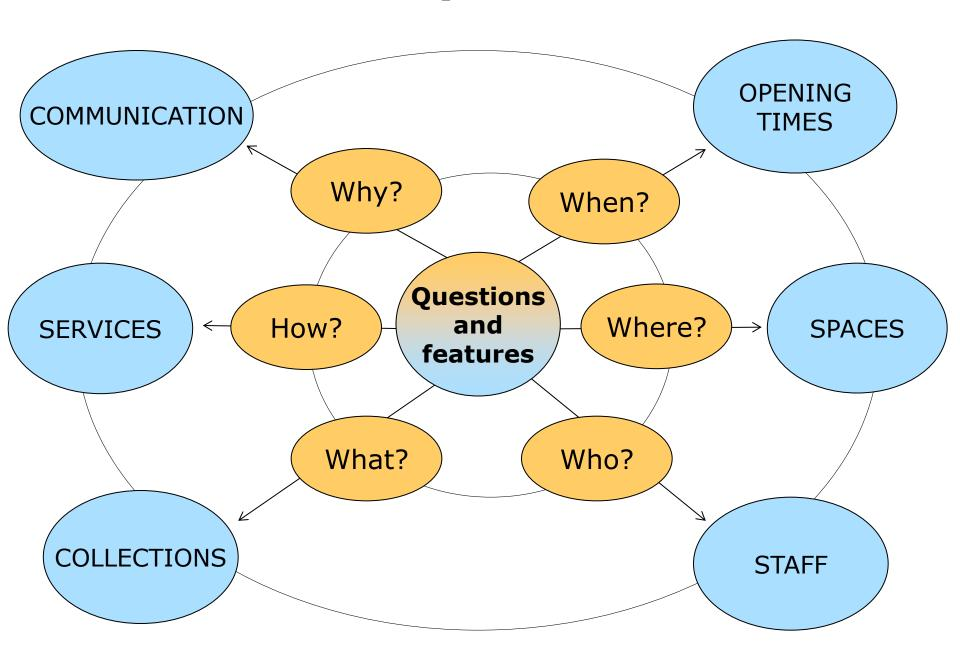
- How and how often are services used and by whom?
   What are the reasons behind this?
- How important and satisfying are library services and features to users? What do people think of them?

#### **Overall perception**

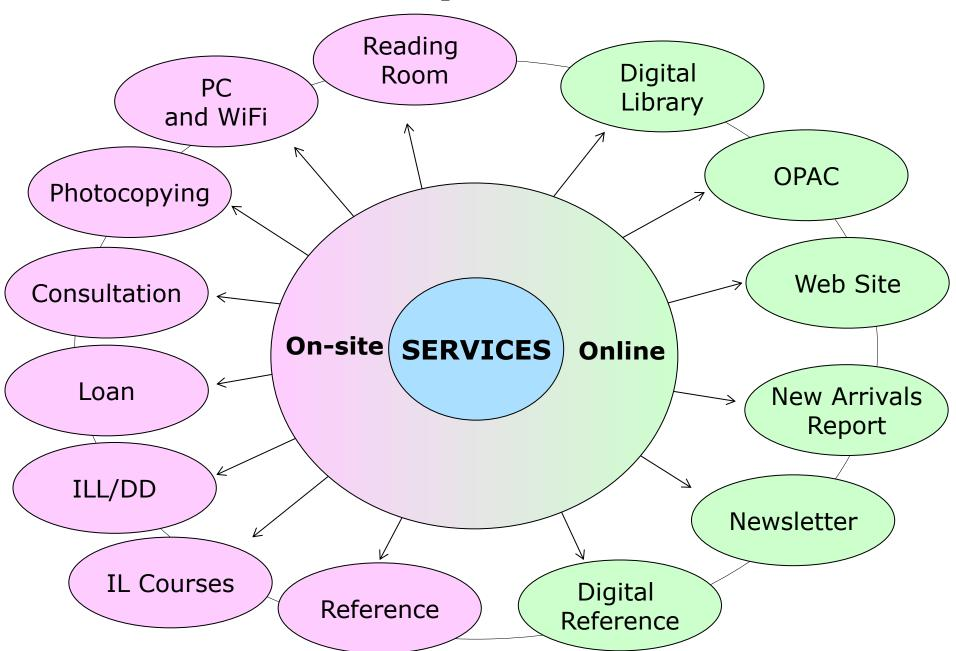
- What is overall perception of the library and why?
- What are users' suggestions for improving libraries?

## **A Conceptual Model**

## **Library Features**



## **Library Services**



## **Library Services and other Features**

SERVICES	TIMES	SPACES	STAFF	COLLECTIONS	COMMUNICATION
Reading Room	X	X			X
PC and WiFi	Х	X			X
Photocopying	X	X			X
Consultation	X	X		x	X
Loan	Х		X	x	X
ILL/DD	X		X	x	X
IL courses	Х	X	X		X
Reference	X		X		X
Digital Reference			X		X
Newsletter					x
New Arrivals Report				X	x
Web Site					X
OPAC				X	x
Digital Library				X	x

## Variables and useful Questions

FEATURES	SATISFACTION	IMPORTANCE	KNOWLEDGE	USE
OPENING TIMES	X	X		
SPACES	X	X		
STAFF	X	X		
COLLECTIONS	X	X		
SERVICES	X	Х	X	X
COMMUNICATION	Х	X		

#### **Closed questions:**

- Level of satisfaction and importance for library features
- Level of use, satisfaction and importance for library services

#### Open questions:

- Reasons for satisfaction/dissatisfaction, and little use of services
- Suggestions for improving library features and services

## **Survey Process and Tool**

#### **Scheduled Activities**

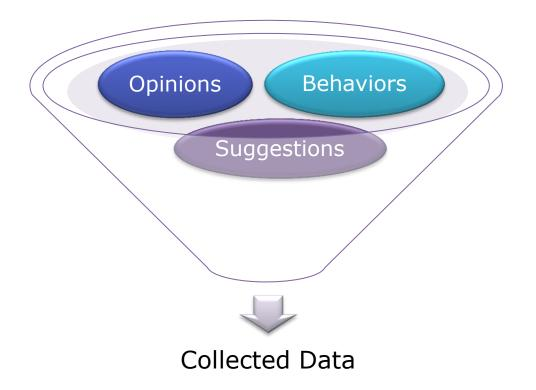
This was the survey schedule in both universities.



## **Survey Tool**

We created a survey tool using open and closed questions to gather both Qualitative and Quantitative data.

We invited all institutional users to fill in the online questionnaire, through the open source application Lime Survey.



## **Questionnaire Sections**

The questionnaire was divided into 5 sections.

**User Profile** 

- User type (student, teacher, scholar, employee and so on)
- Faculty and type of graduate courses

**Attendance** 

- Attending university libraries: level, and reasons
- Attending other libraries or not attending libraries: reasons

**Services** 

- Using services: level (4-point scale), reasons for using/not using
- Importance and Satisfaction level (4-point scale), opinions

**Features** 

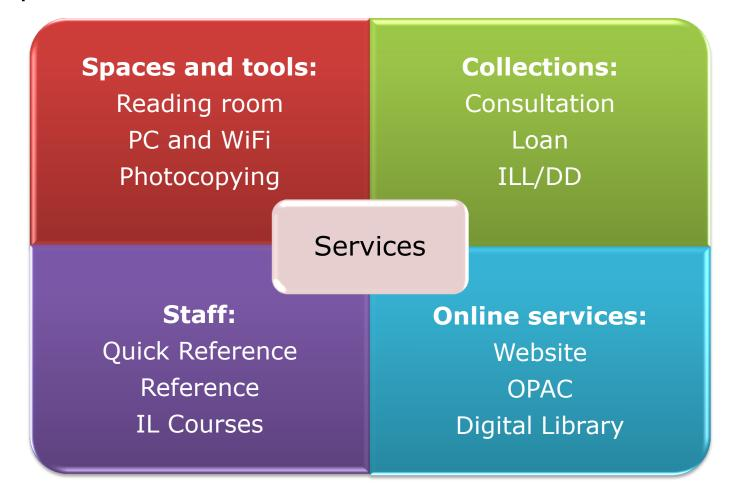
- Importance and Satisfaction level (4-point scale)
- Opinions about features (opening times, spaces, collections, etc.)

Overall Perception

- Level of the overall Satisfaction (4-point scale) with the library
- Reasons for evaluation, and suggestions for improving libraries

#### **Partition of services**

In the introduction of survey results, we used a colour code to identify the library services examined, according to their prevalent features.

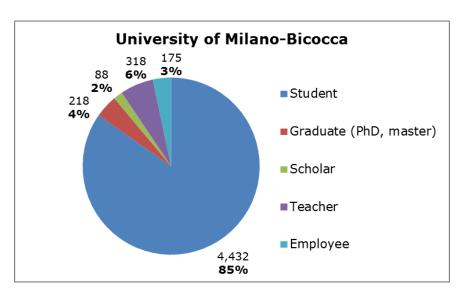


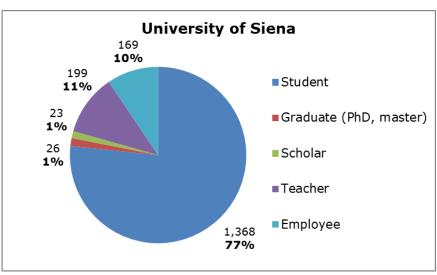
## **Main Survey Results**

## **Sample Composition**

15% of population took part in the survey as for Milano-Bicocca, and 9% as for Siena.

The two pie charts illustrate the sample composition according to user type.

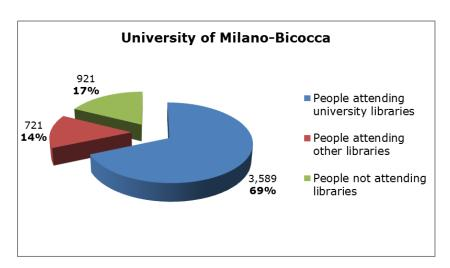


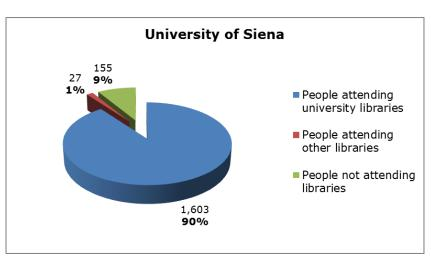


Comparing sample and population, in both cases teachers and scholars took part in the survey to a greater extent.

## **Library Attendance**

The two pie charts illustrate the sample composition as for what concerns library attendance.



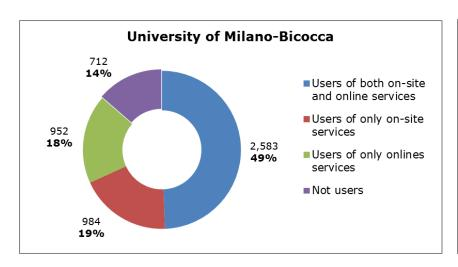


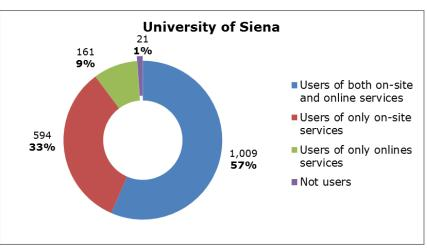
In Siena, a university town, there are more people who attend university libraries than in Milan, a city full of commuters.

As for Milano-Bicocca, the people who don't attend university libraries say they either don't need them or attend public libraries, as nearer to their home.

#### **Use of Services**

The two pie charts show the sample composition according to the use of library services.



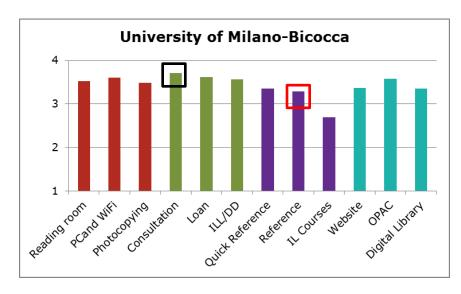


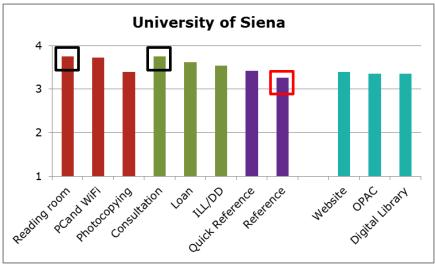
In Siena there are more people who use only on-site services than in Milan: 33% compared with 19%.

Among people who don't attend university libraries, there are many users of online services: 18% to 31% in Milan, and 9% to 10% in Siena.

## **Importance of Services**

In both universities the most important services are also the most used.





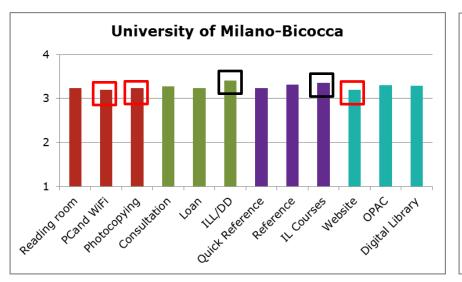
The most important service is Reading room together with Consultation in Siena, and Consultation in Milan.

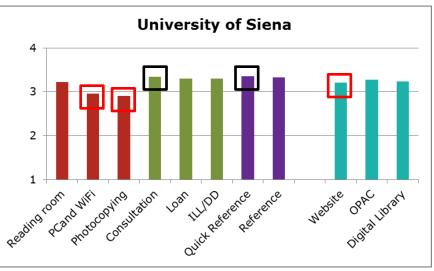
The least important one is Reference in both towns, excluding IL courses that weren't examined in Siena.

In both cases the least important services are often unknown.

#### **Satisfaction with Services**

In both universities the least satisfactory services are the same, whereas the most satisfactory ones are different.



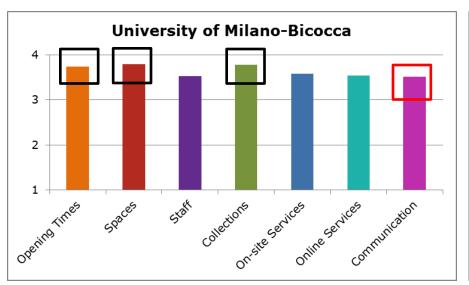


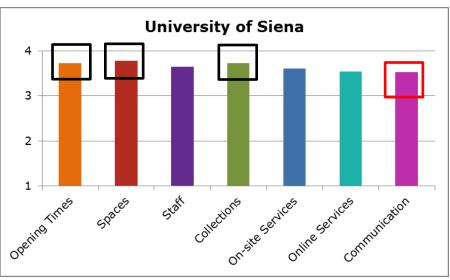
The least satisfactory services are PC/WiFi, Photocopying, and Website. The most satisfactory ones are Quick Reference and Consultation in Siena, ILL/DD and IL courses in Milan.

The biggest negative gap between importance and satisfaction occurs for PC/WiFi (-0,76) in Siena, and for Consultation (-0,43) in Milan.

## **Importance of Features**

The most and least important library features are almost the same in both universities.



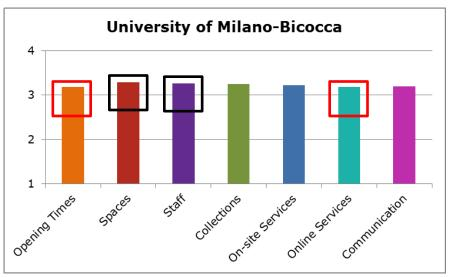


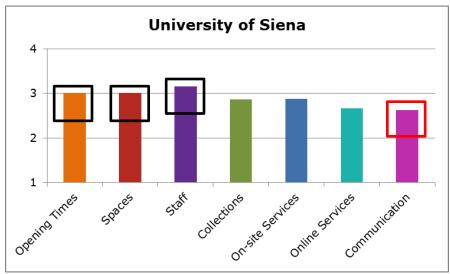
In both cases among the most important library features there are Spaces, Collections, and Opening Times.

The least important library feature is Communication both in Milan and in Siena.

#### **Satisfaction with Features**

The most satisfactory library features are the same in both universities, but the least satisfactory ones are different.



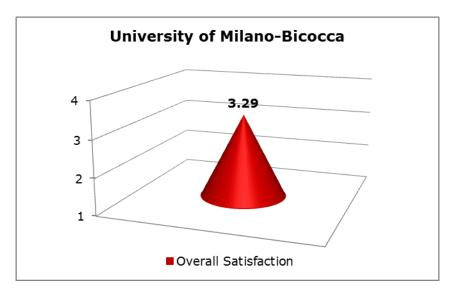


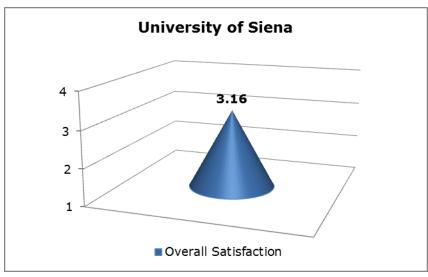
Among the most satisfactory library features there are Staff and Spaces in both cases. The least satisfactory ones are Communication in Siena, Opening Times and Online Services in Milan.

The biggest negative gap between importance and satisfaction occurs for Communication (-0,91) in Siena, and for Opening Times (-0,55) in Milan.

## **Overall Perception**

The level of overall satisfaction is average high in both universities.





The reasons for dissatisfaction and the suggestions for improving libraries were very useful to understand how to do better in both contexts.

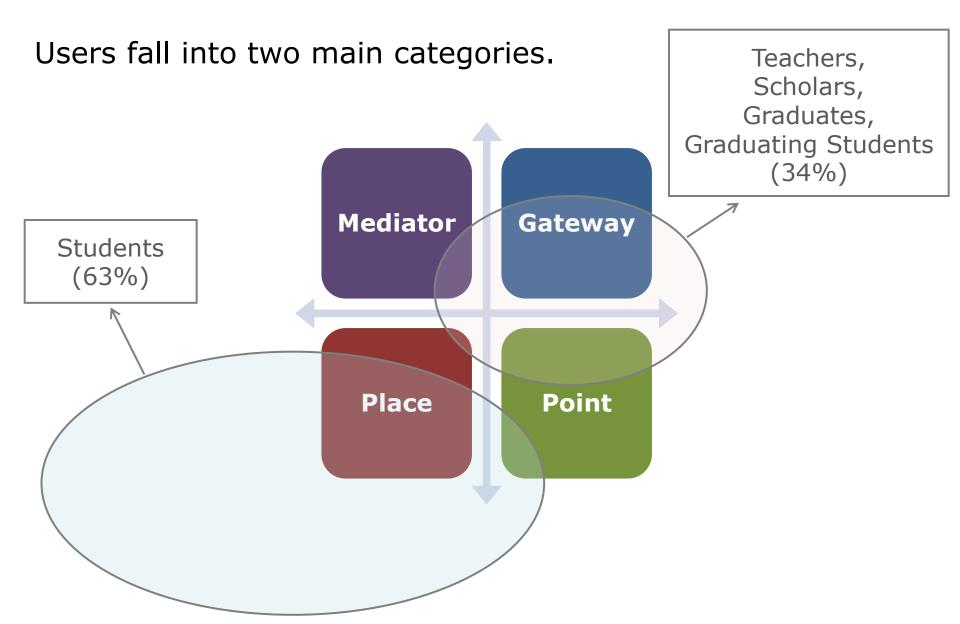
The gap between importance and satisfaction was useful to identify priority actions about services and library features.

## **Library Profiles** [1]

The table below illustrates the results in Milan.

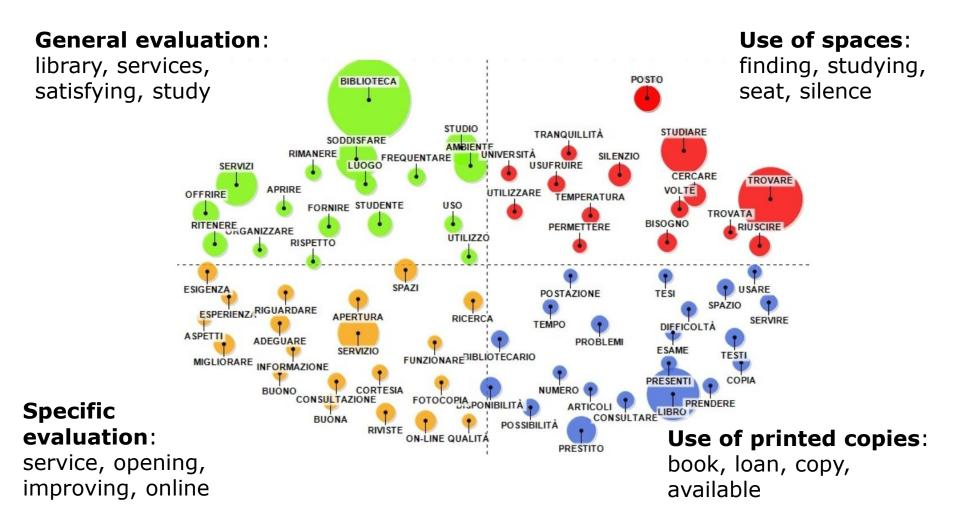
Library Profiles	The most important Features	The most used Services	User Type	Satisfaction Level
<b>Place</b> to study	Opening Times, Spaces	Reading Room, PC and WiFi	Students	Average high
<b>Point</b> to use on- site services	On-site Services, Collections	Consultation, Loan, Photocopying, OPAC, Quick Reference	Students, Teachers, Scholars, Graduates	High
Gateway to online services	Online Services, Communication	Digital Library, OPAC, Website	Teachers, Scholars, Graduates	High
Mediator for bibliographic research	Staff, On-site Services	Reference, IL courses, ILL/DD	Teachers, Scholars, Graduates	Very high

## **Library Profiles** [2]



## **Qualitative Analysis by T-LAB**

The diagram shows the Multi Dimensional Scaling analysis on overall perception in Milano-Bicocca [from Laura Oliva's thesis].



## **Good Practices**

#### **Realized Activities**

In both universities we planned and realized the following activities, which can be considered Good Practices.

- Organizing staff training courses
- Carrying out internal and external benchmarking

- Taking care of internal and external communication
- Sharing results with various stakeholders

- Gathering users' suggestions and complaints
- Taking actions to improve libraries

### **Good Practices**

To sum up, when you carry out a User Satisfaction Survey, you could follow these Good Practices.



## Thanks for your attention!

## Any questions?

#### Ilaria Moroni

Person in charge of Training, Development and Communication at the Milano-Bicocca University Library.

**Trainer and Consultant** 

ilaria.moroni@unimib.it www.biblio.unimib.it