RESEARCH ARTICLE

PLANT GENETICS

Dual domestications and origin of traits in grapevine evolution

Yang Dong^{1,2}†, Shengchang Duan^{1,2}†, Qiuju Xia³†, Zhenchang Liang⁴†, Xiao Dong^{1,2}†§, Kristine Margaryan^{5,6}‡, Mirza Musayev⁷‡, Svitlana Goryslavets⁸‡, Goran Zdunić⁹‡, Pierre-François Bert¹⁰‡, Thierry Lacombe¹¹‡, Erika Maul¹²‡, Peter Nick¹³‡, Kakha Bitskinashvili¹⁴‡, György Dénes Bisztray¹⁵‡, Elyashiv Drori^{16,17}‡, Gabriella De Lorenzis¹⁸‡, Jorge Cunha^{19,20}‡, Carmen Florentina Popescu²¹‡, Rosa Arroyo-Garcia²²‡, Claire Arnold²³‡, Ali Ergül²⁴‡, Yifan Zhu¹‡, Chao Ma²⁵‡, Shufen Wang^{1,2}, Siqi Liu^{1,2}, Liu Tang^{1,2}, Chunping Wang^{1,2}, Dawei Li^{1,2}, Yunbing Pan^{1,2}, Jingxian Li^{1,2}, Ling Yang^{1,2}, Xuzhen Li^{1,2}, Guisheng Xiang^{1,2}, Zijiang Yang^{1,2}, Baozheng Chen^{1,2}, Zhanwu Dai⁴, Yi Wang⁴, Arsen Arakelyan^{5,26,27}, Varis Kuliyev²⁸, Gennady Spotar⁸, Nabil Girollet¹⁰, Serge Delrot¹⁰, Nathalie Ollat¹⁰, Patrice This¹¹, Cécile Marchal²⁹, Gautier Sarah¹¹, Valérie Laucou¹¹, Roberto Bacilieri¹¹, Franco Röckel¹², Pingyin Guan¹³, Andreas Jung³⁰, Michael Riemann¹³, Levan Ujmajuridze¹⁴, Tekle Zakalashvili¹⁴, David Maghradze¹⁴, Maria Höhn¹⁵, Gizella Jahnke¹⁵, Erzsébet Kiss¹⁵, Tamás Deák¹⁵, Oshrit Rahimi¹⁶, Sariel Hübner³¹, Fabrizio Grassi^{32,33}, Francesco Mercati³⁴, Francesco Sunseri³⁵, José Eiras-Dias^{19,20}, Anamaria Mirabela Dumitru²¹, David Carrasco²², Alberto Rodriguez-Izquierdo²², Gregorio Muñoz³⁶, Tamer Uysal³⁷, Cengiz Özer³⁷, Kemal Kazan³⁸, Meilong Xu³⁹, Yunyue Wang¹, Shusheng Zhu¹, Jiang Lu⁴⁰, Maoxiang Zhao²⁵, Lei Wang²⁵, Songtao Jiu²⁵, Ying Zhang⁴¹, Lei Sun⁴¹, Huanming Yang⁴², Ehud Weiss⁴³, Shiping Wang²⁵, Youyong Zhu¹, Shaohua Li⁴*, Jun Sheng^{1,2}*, Wei Chen^{1,2}*

We elucidate grapevine evolution and domestication histories with 3525 cultivated and wild accessions worldwide. In the Pleistocene, harsh climate drove the separation of wild grape ecotypes caused by continuous habitat fragmentation. Then, domestication occurred concurrently about 11,000 years ago in Western Asia and the Caucasus to yield table and wine grapevines. The Western Asia domesticates dispersed into Europe with early farmers, introgressed with ancient wild western ecotypes, and subsequently diversified along human migration trails into muscat and unique western wine grape ancestries by the late Neolithic. Analyses of domestication traits also reveal new insights into selection for berry palatability, hermaphroditism, muscat flavor, and berry skin color. These data demonstrate the role of the grapevines in the early inception of agriculture across Eurasia.

he cultivated grapevine (Vitis vinifera ssp. vinifera, hereafter V. vinifera) shares a close relationship with humans (1). With unmatched cultivar diversity, this food source (table and raisin grapes) and winemaking ingredient (wine grapes) became an emblem of cultural identity in major Eurasian civilizations (1-3), leading to intensive research in ampelography, archaeobotany, and historical records to reveal its history (4). Early work asserted that V. vinifera originated from its wild progenitor Vitis vinifera ssp. sulvestris (hereafter V. sulvestris) ~8000 years ago during the Neolithic agricultural revolution in the Western Asia (5, 6). In recent years, various genetic studies explored this proposition (6-13), but the critical details of grapevine domestication were often inconsistent. Studies argued for the existence of domestication centers in the western Mediterranean (13), Caucasus (12, 14), and Central Asia (12), which in turn cast doubt on the popular notion of a single past domestication event (10, 11). Three demographic inferences yielded population split times between V. vinifera and V. sylvestris to dates between 15,000 and 400,000 years ago, predating the historical consensus on domestication time (7-9). Because early domesticates spread to other parts of Eurasia through poorly defined migration routes in the ensuing millennia (5), the single-origin theory also confounds the origin order between table and wine grapevines. One view proposes a wine grapevinefirst model, with the two types diverging ~2500 years ago (7, 10, 11). Hybridization with local V. sylvestris was common in creating extant European wine grapes (10, 11), but when these introgression events occurred is unknown. Several studies suggest that the earliest cultivation of European wine grapes in France and Iberia postdates 3000 years ago (10, 15). These discrepancies primarily result from the inadequate sampling of grapevine accessions and the limited resolution of genetic data in previous analyses. Therefore, we report the genomic variation dataset from a global cohort to systematically delineate the structure of grapevine genetic diversity, explore the origin of V. vinifera, deduce a putative dispersal history, and investigate key domestication traits and diversification signatures.

Results

We constructed a chromosome-level refer V. sylvestris genome assembly (VS-1 from Tunisia) to attain genomic variations, which shows a higher percentage of anchored chromosomal lengths than PN40024 (fig. S1 and tables S1 to S9) (16). From the 3304 assembled accessions from a dozen Eurasian germplasm and private collections, we obtained good-quality Illumina paired-end sequencing data to an average 20× coverage for 3186 grapevine accessions (2237 V. vinifera and 949 V. sylvestris; tables S10 to S13). The sample selection preferentially included old, autochthonous, and economically important varieties to maximize the spectrum of genetic diversity. We also included genomic data for 339 previously sequenced accessions (266 V. vinifera and 73 V. sylvestris; table S14) in the analyses (7, 8, 17), producing the final cohort of 3525 grapevine accessions (2503 V. vinifera and 1022 V. sylvestris). The alignment of the Illumina reads to the VS-1 reference genome identifies 45,624,306 biallelic single-nucleotide polymorphisms (SNPs) and 7,314,397 biallelic short Indels [≤40 base pairs (bp); 73.2% shorter than 5 bp] (16), among which rare alleles (minor allele frequency ≤1%) accounted for the majority (fig. S2 and tables S15 to S22).

Core accessions differentiate by eight distinct genetic ancestries

Clones, mutants, synonyms, and homonyms are common phenomena in grapevine germplasm and collections (18). Using the identity-by-state sharing pattern estimators, we found 1534 accessions sharing the genetic profile with at least one other in the cohort, totaling 498 distinct genotypes (fig. S3 and table S23) (16). We kept one accession for each distinct genotype, corrected misidentified accessions, and excluded interspecific hybrids for a core cohort of 2448 grapevines (1604 *V. vinifera* and 844 *V. sylvestris*; fig. S3), which remain representative of the major viticultural regions (19) in the world (Fig. 1A and fig. S3).

Principal component analysis (PCA) showed that V. sulvestris and V. vinifera separately spread out along the first two axes (total variance explained: PC1 7.56% and PC2 1.71%), with both displaying a crude Western Asia to Western Europe gradient (Fig. 1B and figs. S4 and S5). The PC3 axis (1.26% variance) separates V. vinifera individuals according to their utilization, agreeing with the main table and wine grapevine clades in the maximum likelihood phylogenetic tree and reticulate phylogenetic network (figs. S6 and S7). The V. vinifera accessions show a weak isolation-by-distance correlation (Fig. 1C), suggesting a disconnection between the viticultural geographic pattern and the genetic structures in the grapevine (20). This observation could be due to the extensive exchange of superior cultivars across regions and the subsequent interbreeding throughout history.

Given the poor resolution of viticultural regions in defining grapevine diversity, we leveraged genetic ancestry information from an unsupervised ADMIXTURE analysis to categorize core accessions (Fig. 1D and fig. S8) (16). At K = 2, all V. vinifera accessions contain a majority east (red) ancestry that matches the ancestry of the V. sylvestris accessions in the East Mediterranean region. At K = 8, hierarchical clustering of ancestry components identifies four V. sylvestris groups from distinct geographic regions: Western Asia (Svl-E1. 84.3% K2), the Caucasus (Syl-E2, 72.7% K6), Central Europe (Syl-W1, 94.7% K1), and the Iberian Peninsula (Syl-W2, 69.8% K8; Fig. 1, D to F). V. sylvestris accessions collected from other regions show admixed genetic structures (16). For cultivated grapevines (CGs), six genetic ancestries could designate six distinctive groups (CG1 to CG6), all covering a broad range of viticultural regions (Fig. 1, D to F) (16). Accessions with pure or close to pure ancestries (fig. S9) (16) helped to ascribe names to these groups as Western Asian table grapevines (CG1, 73.9% K2), Caucasian wine grapevines (CG2, 66.4% K6), muscat grapevines (CG3, 87.7% K5), Balkan wine grapevines (CG4, 69.9% K4), Iberian wine grapevines (CG5, 68.8% K7), and Western European wine grapevines (CG6, 68.4% K3). The admixed V. vinifera accessions showed different combinations of genetic ancestries (fig. S9). The four V. sylvestris and six V. vinifera groups, supported by archetypal analysis at K = 8 (fig. S10), formed identifiable clusters in the PCA plots (Fig. 1G and fig. S4) and were thus suitable for population genomic investigations.

Separation of V. sylvestris ecotypes in Pleistocene

According to the genetic ancestries and the occupied ecological niches in the western Eurasia continent, we designate V. sylvestris accessions in Western Asia and the Caucasus as the eastern ecotype (V. sylvestris eastern ecotype, hereafter Syl-E) and accessions in Central Europe and the Iberian Peninsula as the western ecotype (V. sylvestris western ecotype, hereafter Svl-W) (Fig. 2A). The large between-ecotype fixation index values [e.g., Syl-E1 versus Syl-W1, pairwise population fixation index $(F_{ST}) = 0.340$] and the small within-ecotype fixation index values (Syl-E1 versus Syl-E2, F_{ST} = 0.101; Syl-W1 versus Syl-W2, F_{ST} = 0.072; fig. S11 and table S26) support this designation. Both nucleotide diversity (π) and individual heterozygosity show that the western ecotype (especially Syl-W1) has significantly reduced variation compared with its eastern counterpart (fig. S11). Furthermore, the linkage disequilibrium decay (LD, r^2) was much slower in Syl-W (1.0 to 1.6 Kb at half of maximum r^2) than in Syl-E (400 to 600 bp at half of maximum r^2 ; fig. S12). These data demonstrate that the eastern ecotype retains more genetic diversity.

Demographic inference with folded SNP frequency spectra reveals an ancient population bottleneck in Syl-E ~400,000 to 800,000 years ago and in Syl-W ~150,000 to 400,000 years ago (Fig. 2B and fig. S13). This Pleistocene period, characterized by changing climate cycles (21, 22), also witnessed the deduced population split (median time ~200,000 to 400,000 years ago) between the two ecotypes (Fig. 2C). The slow descent of the split line suggests that the geographic isolation process was gradual (fig. S13). At ~56,000 years ago, the population split between Syl-E1 and Syl-E2 occurred during the last glacial cycle (11,700 to 115,000 years ago), when the global climate trended toward dryer and colder conditions (23). Close to the

time of the Last Glacial Maximum (LGM; ~21,000 years ago), V. sylvestris subgroups experienced a second population bottleneck (~40,000 years ago), with effective population sizes (N_e) reaching a minimum of 10,000 to 40,000 (Fig. 2B and fig. S13). After this result, ecological niche modeling predicts that the areas with suitable environmental conditions for Syl-E and Syl-W (suitability > 0.75) remained connected at the Pleistocene Last Interglacial (~130,000 years ago) (fig. S14) but became entirely separated at the LGM (Fig. 2D). The post-bottleneck N_e rebound was steeper in the Syl-W accessions, but the numbers decreased to lower levels in recent times (Fig. 2B and fig. S13). This result agrees with the reduced genetic diversity in Syl-W and the abrupt population split between Syl-W1 and Syl-W2 at ~2500 years ago.

Dual origin of V. vinifera at the advent of agriculture

The wet climate in the Early Holocene (11,700 to 8300 years ago) (24) facilitated the expansion of suitable habitats for Syl-E, resulting in a large geographic span from Central Asia to the Iberian Peninsula (Fig. 2D). This expansion supports the eastern origin and subsequent continental dispersal of V. vinifera. Because CG1 shares the main ancestral component with Syl-E1 and CG2 with Syl-E2 (Fig. 1, D and F), the possibility of two domestication events becomes evident. Indeed, both CG1 and CG2 maintain the highest genetic diversity and manifest the quickest LD decay among all CG groups (figs. S11 and S12). Furthermore, they are less differentiated from their corresponding wild ecotypes (Fig. 3A and fig. S11). The Akaike information criterion (AIC)-based phylogenetic selection also prefers a dual origin tree model (fig. S15), which agrees with the outgroup f₃ statistics biplots that CG1 and CG2 are genetically

¹State Key Laboratory for Conservation and Utilization of Bio-Resources in Yunnan, Yunnan Agricultural University, Kunming 650201, China. ³Vunnan Research Institute for Local Plateau Agriculture and Industry, Kunming 650201, China. ³State Key Laboratory of Pank Key Laboratory of Pank Resources, Institute of Molecular Biology, NAS RA, 0014 Yerevan, Armenia. ⁶Yerevan State University, 0014 Yerevan, Armenia. ⁷Genetic Resources Institute, Azerbaijan National Academy of Sciences, AZ1106 Baku, Azerbaijan. ⁸National Institute of Viticulture and Winemaking Magarach, Yalta 298600, Crimea. ⁹Institute for Adriatic Crops and Karst Reclamation, 21000 Split, Croatia. ¹⁰Bordeaux University, Bordeaux Sciences Agro, INRAE, UMR EGFV, ISVV, 33882 Villenave d'Ornon, France. ¹¹AGAP Institut, University of Montpellier, CIRAD, INRAE, Institut, agro Montpellier, Saday Montpellier, France. ¹²Julius Kühn Institute (JKI) – Federal Research Center for Cultivated Plants, Institute for Grapevine Breeding Geilweilerhof, 76833 Siebeldingen, Germany. ¹³Botanical Institute, Karlsruhe Institute of Technology, 76131 Karlsruhe, Germany. ¹⁴LEPL Scientific Research Center of Agriculture, 0159 Tbilisi, Georgia. ¹⁵Hungarian University of Agriculture and Life Sciences (MATE), 1118 Budapest, Hungary. ¹⁶Department of Chemical Engineering, Ariel University, 40700 Ariel, Israel. ¹⁷Eastern Regional R&D Center, 40700 Ariel, Israel. ¹⁸Department of Agricultural and Environmental Sciences, University of Milano, 20133 Milano, Italy. ¹⁹Instituto Nacional de Investigação Agrária e Veterinária, I.P./INIAV-Dois Portos, 2565-191 Torres Vedras, Portugal. ²⁰Green-it Univ. Instituto de Tecnologia Química e Biológica. Universidade Nova de Lisboa, 2780-157 Oeiras, Portugal. ²⁰Hational Research and Development Institute for Biotechnology in Horticulture, Stefanesti, 117715 Arges, Romania. ²²Center for Plant Biotechnology and Genomics, UPM-INIAV-SiC, Pozuelo de Alarcon, 28223 Madrid, Spain. ²³Institute of Biotechnology in Horticult

†These authors contributed equally to this work. ‡Institution contacts for biological samples. Ordered by country names. §Present address: Department of Chromosome Biology, Max Planck Institute for Plant Breeding Research, 50829 Cologne, Germany.

^{*}Corresponding author. Email: wchenntr@gmail.com (W.C.); shengjun@dongyang-lab.org (J.S.); shhli@ibcas.ac.cn (S.L.)

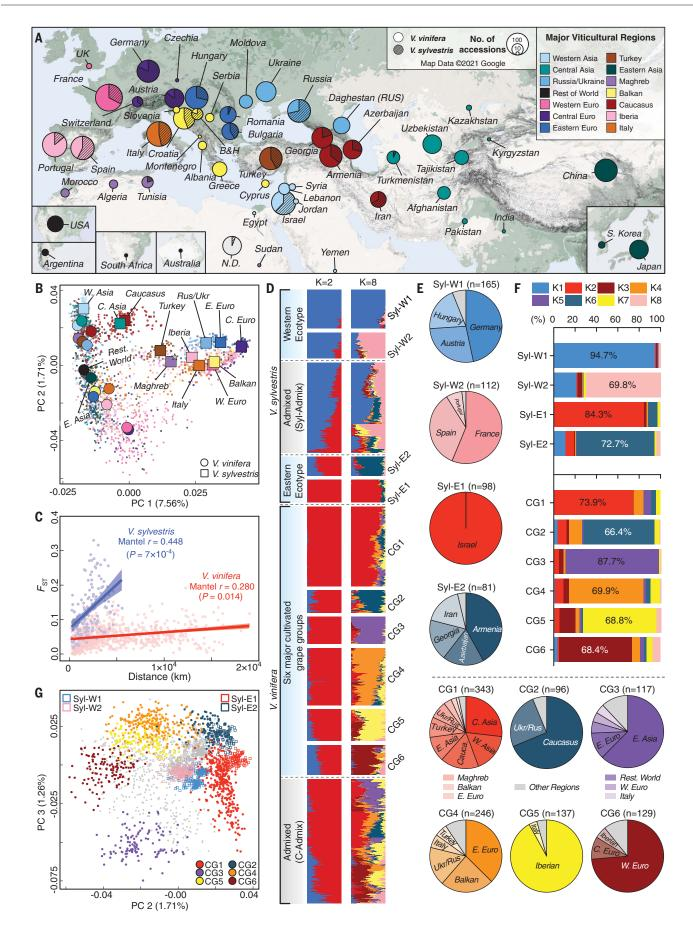


Fig. 1. Genetic diversity of global core *V. sylvestris* **and** *V. vinifera* **accessions. (A)** Geographical locations of the 2448 core grapevine accessions. **(B)** PCA according to major viticultural regions. Large square/circle highlights median position. Star shows VS-1 position. **(C)** Isolation-by-distance test of *V. sylvestris* and *V. vinifera* accessions. Linear regression

with 95% confidence interval is shown. (**D**) ADMIXTURE clustering of the accessions. (**E**) Geographic locations of the accessions in each group. Gray represents minor locations. (**F**) Average proportion of major genetic ancestries in grapevine groups. (**G**) PC2 versus PC3 projection according to grapevine group.

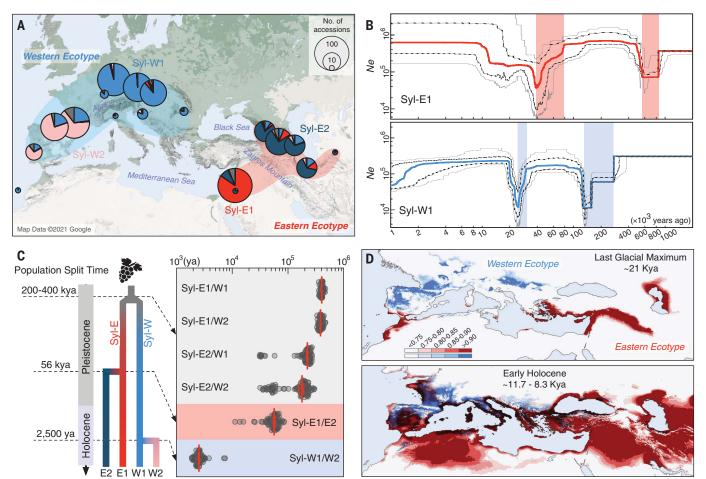


Fig. 2. Population history of *V. sylvestris* **ecotypes.** (**A**) Geographic isolation and population separation of *V. sylvestris* ecotypes. Pie charts show mean ancestry proportion at K = 8. Same color scheme as in Fig. 1B is used. (**B**) Demographic histories of *V. sylvestris* populations deduced from Stairway Plot 2.

Lines indicate medians with 75% and 95% confidence intervals. (\mathbf{C}) Population split times among ecotypes with MSMC2. Red bars indicate medians with 95% confidence intervals. (\mathbf{D}) Ecological niche modeling of the suitable habitats for V. sylvestris ecotypes. The color scale shows suitability score.

closer to Syl-E1 and Syl-E2, respectively (Fig. 3B, fig. S15, and table S27). The population split lines of CG1/Syl-E2 and CG2/Syl-E1 pairs resemble that of Syl-E1/Syl-E2 and differ from those of CG1/Syl-E1 and CG2/Syl-E2 pairs (Fig. 3C and fig. S16). These data collectively support a dual origin of *V. vinifera* and reject the popular theory of a single primary domestication center (10, 11). Both CG1/Syl-E1 and CG2/Syl-E2 population pairs separated quickly (Fig. 3C), which is compatible with a clean-split scenario. We estimate the median population split time to be ~11,000 years ago (95% confidence interval: ~10,500 to 12,500 years ago)

for both pairs, suggesting that the domestication events took place concurrently around the advent of agriculture. Because CG1 and CG2 separately represent table and wine grapevine ancient genetic backgrounds (K2 and K6; fig. S9), the dual origin rejects the assumption that wine grapevines predate table grapevines (7, 10, 11).

Dispersal of grapevine domesticates along human migration routes

The geographic distributions of CG1 and CG2 cultivars across Eurasia and North Africa correspond to vastly different human migration

routes for the two grapevine groups (Fig. 3D). The CG2 cultivars were mainly confined to both sides of the Caucasus Mountains, with a limited dispersal into the Carpathian Basin by the northern Black Sea. This result contrasts with previous models implying that CG2 played a central role in the formation of wine grapevines in Europe (3). Instead, CG2 represents a local domestication effort that had a minor impact on grapevine diversification. By comparison, the dispersal of CG1 in four directions spanned Eurasia and North Africa. First, the eastward expansion through Central Asia into India and China follows the Inner Asian

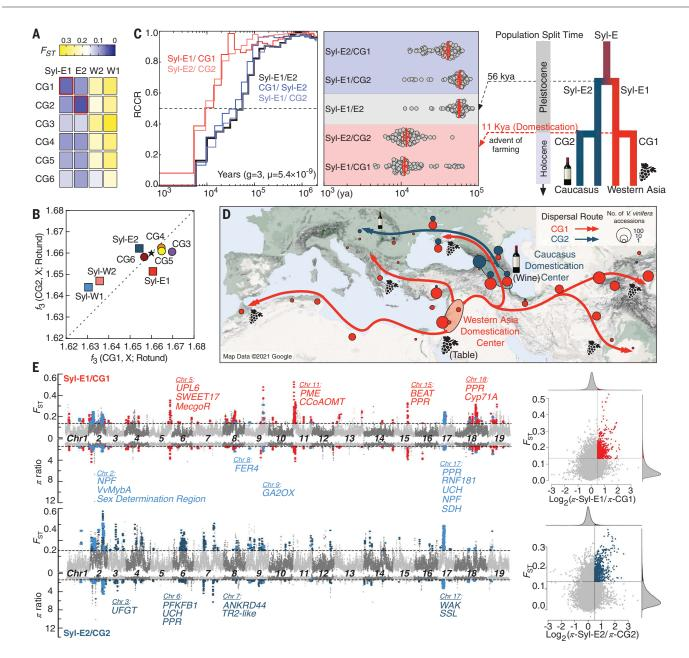


Fig. 3. Dual domestications of *V. vinifera* **in Western Asia and the Caucasus.**(**A**) Pairwise fixation index of the major grapevine groups. (**B**) Outgroup f₃ statistics biplot measuring genetic similarity. Rotund, *Muscadinia rotundifolia*. Stars mark the f₃ statistics for CG1/CG2. (**C**) Estimated split times among

Syl-E1/2 and CG1/2 with MSMC2 (left). Red bars indicate medians with 95% confidence intervals. (**D**) Geographic distribution of CG1 and CG2 in relation to the domestication centers. Human dispersal routes are shown. (**E**) Shared (sky blue) and unique domestication selective sweep regions (red and dark teal) in *V. vinifera*.

Mountain Corridor, a path that also witnessed the exchange of other crops (i.e., wheat, barley, and millet) between the West and the East (25). Second, the northbound expansion could mirror the early cultural contact of Western Asia over the Zagros mountains with the Caucasus (26, 27). Third, the northwest expansion through Anatolia into the Balkans bespeaks the spread of farming into Europe (28, 29). Finally, a westward expansion moved across the North African coastline to reach Morocco (30). Even though grapevine domes-

ticates followed the trails of past human migration, the timing and dispersal details require paleogenomic data for delineation.

Shared and unique domestication signatures in CG1 and CG2 grapevines

Given the dual origin scenario, we investigated domestication signatures in both Syl-E1/CG1 and Syl-E2/CG2 group pairs by selecting genomic regions that display increased nucleotide diversity differences and population differentiation (both top 5%; Fig. 3D). This method

yields 1140 domestication selective sweep genes in 132 regions for CG1 and 887 genes in 137 regions for CG2 (table S28), among which only 189 genes in 31 regions exist in both groups (table S29). Most shared signals are on chromosomes 2 and 17, confirming previous findings that the selection on flower sexual morphs (sex determination region, SDR), berry skin color (VvMybA gene cluster), and berry development (SDH gene cluster) were of great importance during grapevine domestication (8, II). In addition, our analysis identifies

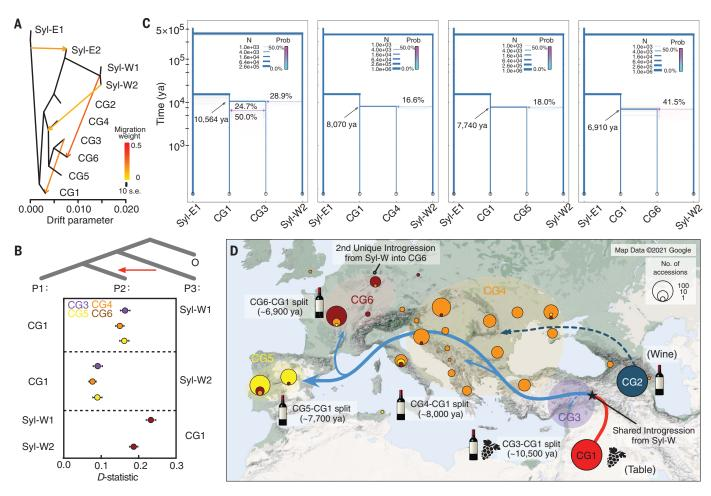


Fig. 4. Stepwise diversification of *V. vinifera* in Europe. (A and B) Introgression from Syl-W into European *V. vinifera* groups revealed by TreeMix (A) and confirmed by D-statistic (B). (C) Four population simulation of split times and genetic introgression using Momi2. Median numbers from 100 bootstrap runs are shown. (D) Origination of *V. vinifera* groups (CG3 to CG6) by the end of the Neolithic. Geographic distributions of CG groups are shown by colored circles. See fig. S24 for details on CG3.

shared domestication genes that possibly underlie grapevine growth (e.g., *NPF*), physiology (e.g., *FER4*), fruit set (e.g., the *GA2OX* gene cluster), and resistance to biotic/abiotic stress (e.g., *FER4*, the *PPR* gene cluster, and the *RNF181* gene cluster) [see (*16*) for gene descriptions].

As expected for dual domestications, most selective sweep signatures in CG1 and CG2 are unique and target distinctive chromosomal regions (Fig. 3E). Even though CG1 and CG2 correspondingly represent table and wine grapevines, many unique signatures seem to suggest a convergent selection mechanism targeting different aspects of common domestication traits. An obvious example is the improvement of berry palatability through the reduction of alkaloid biosynthesis (the MecgoR gene cluster in CG1 and the TR2 and SSL gene clusters in CG2) and the enhancement of carbohydrate metabolism (SWEET17 in CG1 and PFKFB1 in CG2). Other examples include perceived berry desirability (the BEAT gene cluster for floral scent in CG1 and the UFGT gene cluster for berry color in CG2) and response to environmental stresses (UPL6 in CG1 and WAK in CG2). These findings suggest that the initial cultivation of CG1 and CG2 may have been to serve early humans' caloric and micronutrient needs. The selection of genetic features suitable for winemaking in CG2 could have been serendipitous, and the practice of winemaking with CG2 (e.g., 8000 years ago) (14) possibly postdates grapevine domestication. Because gene annotation depends on homology-based inference, it should be noted that many genes mentioned here need further verification in grapevines.

Wine grapevine diversification in Europe

Because the CGI early domesticates dispersed into Europe through Anatolia, a crucial question concerns the diversification history of European wine grapevines in the ensuing millennia. In particular, the shared areas of suitable habitats for Syl-E and Syl-W in the early Holocene (black area in Fig. 2D) formed an ecological foundation for the genetic exchange between CGI and local

refugia Syl-W accessions in the coastal regions of the northern Mediterranean Sea and the southern Black Sea, the Iberian Peninsula, and an area corresponding to present-day western France. It is therefore important to examine where and how distinct grapevine genetic ancestries (CG3 to CG6) formed with relevance to Syl-W introgression (10, 11). We have chosen cultivars in each group with at least 75% major ancestry (and with an average Syl-W ancestry in each V. vinifera group <3%) to perform population analyses. This selection rules out many old varieties (i.e., 'Lambrusco' cultivars deriving about half of their ancestries from Syl-W; fig. S9), which likely showcase secondary diversification efforts after the distinct ancestries had been established. The TreeMix analysis finds one migration edge that points from Syl-W to a population ancestral to CG3 to CG6 (estimated weight, 0.114; Fig. 4A and fig. S17), suggesting an ancient introgression event occurred before the diversification of all European grapevines. An additional migration

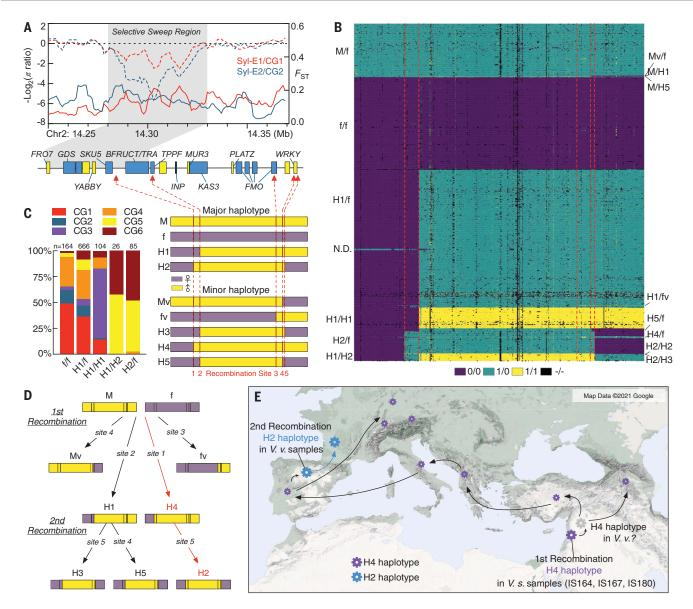


Fig. 5. Selection and evolution of the SDR in the core grapevine accessions. (A) The SDR in VS-1. Red arrows indicate identified recombination sites. (B) SDR genotypes from associated SNPs reveal five recombination sites (dashed lines) and genotype diversity (right). Major and minor haplotypes are shown on the left. (C) Distribution of SDR genotypes in the six major grapevine groups. (D) Recombination history of all SDR haplotypes. (E) Putative dispersal route of the H4 haplotype and the origination of H2 haplotype.

edge also points from Syl-W to CG6 (estimated weight, 0.292), which implies an independent introgression event unique to Western European wine grapevines in the past. Various combinations of D-statistics testing the gene flow from Syl-W into CG groups (Z score > 3.0, adjusted $P < 4.17 \times 10^{-5}$; Fig. 4B and table S31) support this introgression history. Additionally, gene flow from Syl-W into CG3 to CG6 inferred from Momi2 align with their corresponding divergence from CG1, further supporting the introgression history (Fig. 4C). The estimated median divergence times date the creation of muscat grapes (CG3) to 10,500 years ago, Balkan wine grapes (CG4) to 8070 years ago, Iberian wine grapes (CG5) to 7740 years ago, and Western European wine grapes to 6910 years ago (Fig. 4D). These stepwise diversification times agree with the historical migration of Anatolian farmers into Europe (26, 29, 31, 32), substantiating the role of viticulture in forming Neolithic agricultural societies.

The migration edge weights, f_4 ratio, and Momi2 estimates collectively show that ancient introgression from Syl-W accounts for ~11.4 to 18.0% of the CG3 to CG6 genomes (Fig. 4 and table S30). In addition, at least one other independent introgression event contributed ~25.0 to 30.0% additional Syl-W to the CG6 ancestry. We have screened the introgression tracts in CG3 to CG6 by choosing the genomic windows with the top 1%

 ${\rm d_f}$ and ${\rm f_{dM}}$ values (fig. S18). Ten shared regions among the CG3 to CG6 groups contain genes that are putatively involved in plant immunity (e.g., *CYSK*), abiotic stress response (e.g., *GBA*), and carbohydrate metabolism (e.g., *TPS/TPP*) (table S31). This result agrees with the proposal that introgression helps grapevines adapt to new environments and become more suitable for winemaking (10, 11).

Genetic analyses of domestication and diversification traits

Hermaphroditism: origin of H2 haplotype

The transition from dioecy in *V. sylvestris* (male, M/f; female, f/f) to hermaphroditism in *V. vinifera*

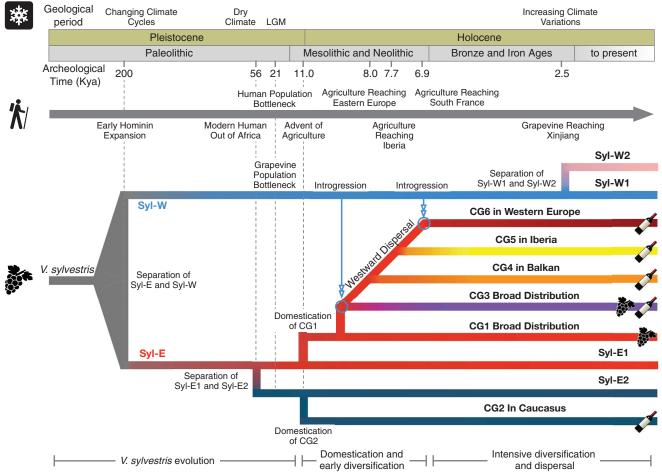


Fig. 6. Schematic graph of grapevine evolutionary history. Key events in the evolutionary history of grapevines are shown alongside major events in global climate change and human migration.

is the most prominent phenotypic change during domestication (33). It involves recombination events between M and f around a selective sweep region on chromosome 2 known as the SDR (Fig. 5A). Previous studies have identified two major hermaphroditic haplotypes (H1 and H2) and four hermaphroditic genotypes (H1/f, H2/f, H1/H1, and H1/H2) from select cultivars (33), but the recombination history remains unclear. The analysis of our grapevine cohort reveals five recombination sites in the SDR (Fig. 5B), which not only confirms known genotypes but also identifies new minor haplotypes (male variant Mv, female variant fv, H3, H4, and H5) and genotypes (Mv/f, M/H1, M/H5, H1/fv, H5/f, H4/f, H2/H2, and H2/H3) in both wild and cultivated grapevines (Fig. 5B and table S32). Among all SDR haplotypes, M and H1 manifest the highest subtype diversity (figs. S19 to S22). Furthermore, the SDR genotype statistics reveal a distribution bias of the H2-containing SDRs in the Iberian (CG5) and Western European (CG6) grapevines (Fig. 5C and fig. S23). To investigate this observation, we constructed a

putative recombination history for all known SDR haplotypes (Fig. 5D), which showed that a first recombination event between the parental M and f haplotypes created Mv (site 4), fv (site 3), H1 (site 2), and H4 (site 1). On this basis, H1 experienced a second recombination event with f to produce H3 (site 5) and H5 (site 4), whereas H4 recombined again with f at site 5 to bring about H2. Because three Syl-E V. sylvestris (IS164, IS167, and IS180) and 11 V. vinifera accessions in the cohort contain H4 (Fig. 4G), a likely scenario supports a westward dispersal of H4 after human selection to reach the Iberian Peninsula [e.g., in extant old Iberian cultivar 'Malvasia Fina' (PO153)], where H2 originated from H4 through secondary recombination and later became dominant during the diversification of Iberian and Western European cultivars.

Muscat flavor: Trait selection may reduce grapevine fitness

Muscat grapevine is unique for its floral aromas, which result from a hard-to-define concoction of monoterpenoids in the fruit (34). Given the broad geographic distribution (fig. S24) and ancient history of muscat grapevines, it is not easy to pinpoint the center of origin. However, Momi2 estimate predicts a population split from CG1 at ~10,564 years ago (Fig. 4C), suggesting an origination site within the boundary of Western Asia. This scenario agrees with the relatively low F_{ST} values and sizeable gene flow with CG1 (Fig. 4 and fig. S11). The CG3 group also shows low genetic diversity and high LD extent compared with the others (figs. S11 and S12). One possible reason is the gradual loss of ancient CG3 cultivars in Anatolia and the surrounding regions throughout history (fig. S24). Even though the muscat aroma is a complex trait, genome-wide association analvsis based on a binary differentiation reveals 18 SNP signatures on chromosomes 5 and 18 (fig. S24 and table S33). This set includes a nonsynonymous SNP Chr5:19419686 in the VvDXS gene linked to the trait (34). Examination of the genotype at this locus shows that 108 of the 134 muscat grapevines (including 'Muscat Hamburg,' 'Königin der Weingärten,' and 'Muscat of Alexandria,' which are commonly

used as parental cultivars) are heterozygous (G/T), and only eight individuals are homozygous (T/T) for the alternative SNP (exact test for Hardy-Weinberg equilibrium, D = $20.68, P = 2.01 \times 10^{-13}$). Additionally, most grapevines without muscat aroma are homozygous for the reference SNP (G/G; 1451 of 1468; exact test for Hardy-Weinberg equilibrium, D = 0.049, P = 1.00). This result suggests that selection on this allele might have put a constraint on grapevine fecundity, thereby preventing the alternative SNP from reaching fixation.

Berry skin color: New genes associated with white grapes

The emergence of white grapes from their redberried congeners is an essential domestication episode in viticulture history. The color change results from a reduction of anthocyanin synthesis in berry skin cells, where the expression of proposed master regulators such as VvMybA decreased significantly in select cultivars because of a Gret1 retrotransposon (35), nonconservative exonic mutations (36), or large deletions in the locus (37). We performed genomewide association analysis on this large grapevine cohort (fig. S25, A and B) and identified multiple significant SNPs across the genome (fig. S25C). The most prominent peak spans a broad genomic region from 3.51 to 16.05 Mb on chromosome 2, overlapping the *VvMybA* locus. Among all significant exonic SNPs in this region (table S34), nonsynonymous SNPs with the smallest P values localize to two uncharacterized genes outside the VvMubA locus (fig. S25D). the putative protein functions of which are acylaminoacyl-peptidase (Vvsyl02G000229) and lysine-specific demethylase (Vvsyl02G001064). These SNPs are overwhelmingly homozygous for the reference allele in white grapes and are heterozygous in red grapes (fig. S25E). We validated the SNPs in red-berried *V. sylvestris* accessions to account for possible false positives and confirmed their genotypes as being predominantly heterozygous (fig. S25E and table S34). By comparison, significant exonic SNPs in VvMybA genes [including Chr2:5116947 G/T reported previously in (36)] show shared genotypes between white grapes and the V. sylvestris accessions (fig. S25E). It is unclear how *Vvsyl02G000229* and *Vvsyl02G001064* might regulate anthocyanin synthesis, but these results demonstrate that exonic mutations in the two genes are better predictors of berry skin colors. Furthermore, the heterozygous SNP states in V. sylvestris accessions suggest that the white berry alleles existed in natural wild populations before grapevine domestication.

Discussion

Our systematic genomic survey of V. sylvestris and V. vinifera accessions paints a defined pic-

ture of grapevine evolutionary history, which echoes key events in the history of world climate change and human migration (Fig. 6). The Pleistocene era witnessed the continuous fragmentation of habitats, the decline of effective population size, and the separation of ecotypes for V. sylvestris. It is highly likely that modern humans extensively used grapevines as an energy source from the late Pleistocene, but the harsh climate was not suited for agriculture (38). As the climatic conditions ameliorated at the Pleistocene-Holocene transition, the grapevine, with its relatively stable perennial yield, unsurprisingly became one of the earliest candidates for domestication. The dual events underpin the model that plant domestication occurs in large, culturally connected areas over a long time (39), but the domestication time gap remains between genomic inference and archaeological evidence (table S35 and figs. S26 and S27) (16). The diverse SDR haplotypes suggest that an early goal could be the conscious selection (40) and propagation of rare, naturally occurring hermaphroditic individuals from the V. sylvestris population because they allow mass plantation without male plants. The selection on phenotype, but not on genotype, also implies that the different hermaphroditic haplotypes were subject to strong genetic drift, which is supported by the high frequency of H1 and the almost extinct H4 in extant cultivars. The Mesolithic and Neolithic periods also saw the early dispersal and diversification of grapevines such that unique ancestries emerged in the Balkans, Iberia, and Western Europe with the help of *V. sylvestris* introgression into CG1. This event mirrors early farmer migration in Europe, consolidating the role of viticulture in forming sedentary societies. A higher level of cultural exchange characterizes the last stage since the Bronze Age and the trading of superior grapevine cultivars along trade routes. This is especially evident in the plethora of Italian cultivars with three or more genetic ancestries, but unfortunately poses a challenge to disentangle the genealogical history of each grapevine cultivar (20). Finally, genetically reliable wild grapevines from Central Asia, a region battered by climate change and social instability for the past few millennia, are no longer available to test Vavilov's theory for a diversity center or a hypothetical turnover of grapevine types caused by Islam conversion in the region. Paleogenomic data may help to resolve these questions in the future.

REFERENCES AND NOTES

- P. E. McGovern, U. Hartung, V. R. Badler, D. L. Glusker, L. J. Exner, Expedition 39, 3-21 (1997).
- 2. P. This, T. Lacombe, M. R. Thomas, Trends Genet. 22, 511-519 (2006).
- F. Grassi, G. De Lorenzis, Int. J. Mol. Sci. 22, 4518 (2021).
- D. Cantu, M. A. Walker, The Grape Genome (Springer Nature,

- 5. D. Zohary, M. Hopf, E. Weiss, Domestication of Plants in the Old World: The Origin and Spread of Domesticated Plants in Southwest Asia, Europe, and the Mediterranean Basin (Oxford) Univ. Press. 2012).
- S. Myles et al., Proc. Natl. Acad. Sci. U.S.A. 108, 3530-3535 (2011).
- Y. Zhou, M. Massonnet, J. S. Sanjak, D. Cantu, B. S. Gaut, Proc. Natl. Acad. Sci. U.S.A. 114, 11715-11720 (2017).
- 7. Liang et al., Nat. Commun. 10, 1190 (2019)
- A. Sivan et al., Plants People Planet 3, 414-427 (2021).
- 10. S. Freitas et al., Sci. Adv. 7, eabi8584 (2021). 11. G. Magris et al., Nat. Commun. 12, 7240 (2021).
- 12. S. Riaz et al., BMC Plant Biol. 18, 137 (2018).
- 13. R. Arroyo-García et al., Mol. Ecol. 15, 3707-3714 (2006).
- 14. P. McGovern et al., Proc. Natl. Acad. Sci. U.S.A. 114. E10309-E10318 (2017).
- 15. J. Ramos-Madrigal et al., Nat. Plants 5, 595-603 (2019).
- 16. See the supplementary materials.
- 17. M. J. Roach et al., PLOS Genet. 14, e1007807 (2018).
- 18. T. Lacombe et al., Theor. Appl. Genet. 126, 401-414 (2013).
- 19. R. Bacilieri et al., BMC Plant Biol. 13, 25-25 (2013).
- 20. F. Mercati et al., Front. Plant Sci. 12, 692661 (2021)
- 21. R. Hosfield, J. Cole, Quat. Sci. Rev. 190, 148-160 (2018).
- 22. A. Timmermann et al., Nature 604, 495-501 (2022).
- 23. E. C. Corrick et al., Science 369, 963-969 (2020).
- 24. M. Engel et al., Quat. Int. 266, 131-141 (2012).
- 25. C. J. Stevens et al., Holocene 26, 1541-1555 (2016). 26. I. Lazaridis et al., Nature 536, 419-424 (2016).
- 27. C.-C. Wang et al., Nat. Commun. 10, 590 (2019).
- 28. R. Pinhasi, J. Fort, A. J. Ammerman, PLOS Biol. 3, e410
- 29. I. Mathieson et al., Nature 555, 197-203 (2018)
- 30. R. Fregel et al., Proc. Natl. Acad. Sci. U.S.A. 115, 6774-6779 (2018).
- 31. I. Olalde et al., Science 363, 1230-1234 (2019).
- 32. S. Brunel et al., Proc. Natl. Acad. Sci. U.S.A. 117, 12791-12798 (2020).
- 33. C. Zou et al., Proc. Natl. Acad. Sci. U.S.A. 118, e2023548118 (2021).
- 34. F. Emanuelli et al., BMC Plant Biol. 10, 241-241
- 35. S. Kobayashi, N. Goto-Yamamoto, H. Hirochika, Science 304. 982-982 (2004).
- 36. A. R. Walker et al., Plant J. 49, 772-785 (2007).
- 37. A. R. Walker, E. Lee, S. P. Robinson, Plant Mol. Biol. 62, 623-635 (2006).
- 38. P. J. Richerson, R. Boyd, R. L. Bettinger, Am. Antiq. 66, 387-411 (2001).
- 39. R. G. Allaby, C. J. Stevens, L. Kistler, D. Q. Fuller, Trends Ecol. Evol. 37, 268-279 (2022).
- 40. R. S. Meyer, M. D. Purugganan, Nat. Rev. Genet. 14, 840-852
- 41. Code for: Y. Dong et al., Dual domestications and origin of traits in grapevine evolution, Zenodo (2023); https://doi.org/ 10.5281/zenodo.7523647

ACKNOWLEDGMENTS

We thank F. Pelsy, L. Garmendia Auckenthaler, A.-F. Adam-Blondon, C. Cornier, P. Kozma, O. Bachmann, F. Gillet, J.-M. Gobat, S. Dedet, J. Daumann, K. Huber, V. Risovannaya, A. Polulyah, B. Louis, M. Lafargue, G. Jean-Pascal, G. Melyan, D. I. Sumedrea, A. Naginezhad, M. Filipova, technical staff from EGFV and UEVB, and the Danube-Auen National Park for assistance in the sample collection and laboratory work and P. Kupfer, E. D. O. Roberson, and D. Petkova for comments on the manuscript. Funding: This work was supported by the Natural Science Foundation of China (grant 32070599 to W.C.); Yunnan Agricultural University (Research Fund A2032002519 to W.C.): China Agriculture Research System of MOF and MARA CARS-29 (S.W.): the Science Committee at the Ministry of SCS (RA 20APP-4E007 to K.M.): Alliance of International Science Organization (ANSO-CR-PP-2020-04-A to K.M.): Ministerio de Ciencia. Innovación y Universidades and Agencia Estatal de Investigación of Spain (RTI2018-094470-R-C21 to R.A.G.): Predoctoral Fellowship PRF2019-088446 (A.R.L.): Israel Ministry of Science and Technology (90-23-020-12 to E.D.); Fondation Giacomi and Swiss National Science Foundation (SNSF 43307 to C.A.); European Regional Fund (KK.05.1.1.02.0010 to G.Z.); Georgian state budget (L.U., K.B., and T.Z.); TUBITAK and Ministry of Agriculture and Forestry of Republic of Türkiye (grant 105G078 to A.E.); and the Israel Science Foundation (551/18 to E.W.). Author contributions: Conceptualization:

Y.D., Z.L., S.W., J.S., W.C.; Formal analysis: S.D., Q.X., X.D.; Funding acquisition: W.C.; Investigation: Y.Z., C.M., S.W., S.L., L.T., C.W., D.L., Y.P., J.L., L.Y., X.L., G.X., Z.Y., B.C., Y.W., P.G., M.R., O.R., A.R.I., Y.W., S.Z.; Resources: Z.L., K.M., M.M., S.G., G.Z., P.F.B., T.L., F.R., P.N., K.B., G.D.B., E.D., G.D.L., J.C., C.F.P., R.A.G., C.A., A.E., Z.D., V.K., G.S., N.G., S.D., N.O., P.T., C.M., V.L., A.J., L.U., T.Z., D.M., M.H., G.J., E.K., T.D., F.G., F.M., F.S., J.E.D., A.M.D., D.C., G.M., T.U., C.Ö., K.K., M.X., J.L., M.Z., L.W., S.J., Y.Z., L.S., S.L.; Supervision: Y.D., H.Y., Y.Z., S.W., J.S., W.C.; Validation: All authors participated in the interpretation of the data; Visualization: S.D., Q.X., X.D.; Writing original draft Y.D., S.D., Q.X., X.D., W.C.; Writing - review & editing: W.C. with input from all coauthors. Competing interests: A.J. is the founder and owner of Historische Rebsorten vineyard. The

remaining authors declare no competing interests. **Data and materials availability:** The VS-1 genome assembly is available at the Genome Warehouse in the National Genomics Data Center, China National Center for Bioinformation, under accession numbers CRA006898 and GWHBQCW00000000. The raw resequencing data are available at the Genome Warehouse in the National Genomics Data Center, China National Center for Bioinformation, under accession number CRA006917. The code for the work can be accessed at Zenodo (41). **License information:** Copyright © 2023 the authors, some rights reserved; exclusive licensee American Association for the Advancement of Science. No claim to original US government works. https://www.science.org/about/science-licenses-journal-article-reuse

SUPPLEMENTARY MATERIALS

science.org/doi/10.1126/science.add8655
Materials and Methods
Supplementary Text
Figs. S1 to S27
Tables S1 to S35
References (42–153)
MDAR Reproducibility Checklist

View/request a protocol for this paper from Bio-protocol.

Submitted 11 July 2022; accepted 23 January 2023 10.1126/science.add8655



Dual domestications and origin of traits in grapevine evolution

Yang Dong, Shengchang Duan, Qiuju Xia, Zhenchang Liang, Xiao Dong, Kristine Margaryan, Mirza Musayev, Svitlana Goryslavets, Goran Zduni, Pierre-Franois Bert, Thierry Lacombe, Erika Maul, Peter Nick, Kakha Bitskinashvili, Gyrgy Dnes Bisztray, Elyashiv Drori, Gabriella De Lorenzis, Jorge Cunha, Carmen Florentina Popescu, Rosa Arroyo-Garcia, Claire Arnold, Ali Ergl, Yifan Zhu, Chao Ma, Shufen Wang, Siqi Liu, Liu Tang, Chunping Wang, Dawei Li, Yunbing Pan, Jingxian Li, Ling Yang, Xuzhen Li, Guisheng Xiang, Zijiang Yang, Baozheng Chen, Zhanwu Dai, Yi Wang, Arsen Arakelyan, Varis Kuliyev, Gennady Spotar, Nabil Girollet, Serge Delrot, Nathalie Ollat, Patrice This, Ccile Marchal, Gautier Sarah, Valrie Laucou, Roberto Bacilieri, Franco Rckel, Pingyin Guan, Andreas Jung, Michael Riemann, Levan Ujmajuridze, Tekle Zakalashvili, David Maghradze, Maria Hhn, Gizella Jahnke, Erzsbet Kiss, Tams Dek, Oshrit Rahimi, Sariel Hbner, Fabrizio Grassi, Francesco Mercati, Francesco Sunseri, Jos Eiras-Dias, Anamaria Mirabela Dumitru, David Carrasco, Alberto Rodriguez-Izquierdo, Gregorio Muoz, Tamer Uysal, Cengiz zer, Kemal Kazan, Meilong Xu, Yunyue Wang, Shusheng Zhu, Jiang Lu, Maoxiang Zhao, Lei Wang, Songtao Jiu, Ying Zhang, Lei Sun, Huanming Yang, Ehud Weiss, Shiping Wang, Youyong Zhu, Shaohua Li, Jun Sheng, and Wei Chen

Science, 379 (6635), .

DOI: 10.1126/science.add8655

Origins and domestication of grapevines

Humans have extensively shaped the organisms around us through domestication. Although wine and table grapes have been important culturally for thousands of years, their origin has been difficult to pinpoint because of uneven sampling of modern cultivars. Dong *et al.* analyzed genetic data from about 3500 cultivated and wild grape varieties from around the world (see the Perspective by Allaby). The results of their analysis reveal the effects of climate on historic population sizes, suggest concurrent domestications of wine and table grapes, and identify variants associated with domestication traits such as berry color and palatability. These results increase our understanding of how humans and the environment shaped this domesticated crop. —CNS

View the article online

https://www.science.org/doi/10.1126/science.add8655

Permissions

https://www.science.org/help/reprints-and-permissions

Use of this article is subject to the Terms of service